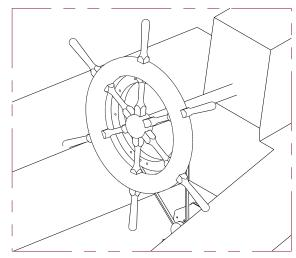
## **Motor Box Mounting Diagram**

Union Polaris L-Bracket to Starboard Sidewall Vertical Motor Box Standard Motor Rotation Wheel Pulley Mounted to Aft Surface of Wheel

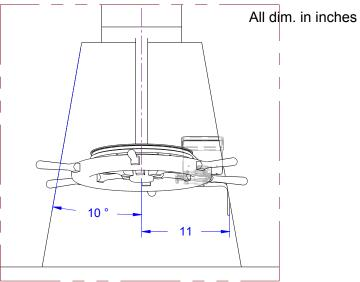


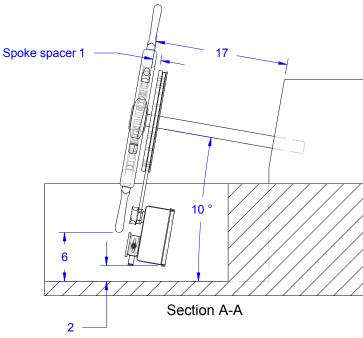
## Notes:

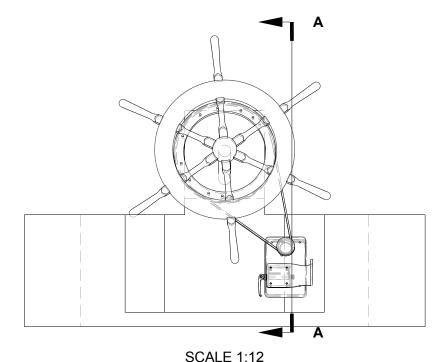
- Angled shim needed for mounting L-bracket (or bend L-bracket to match cockpit sidewall angle).
- 2. Tilt motor box and L-bracket to match wheel shaft angle.
- 3. Drive pulley within wheel perimeter.

  1" spoke spacers used to keep
  pulley from hitting wheel handles
  when disengaged for hand steering.
- 4. Motor box mounted on port side to gain more clearance from deck.
- 5. See page 2 for belt and pulley detail.









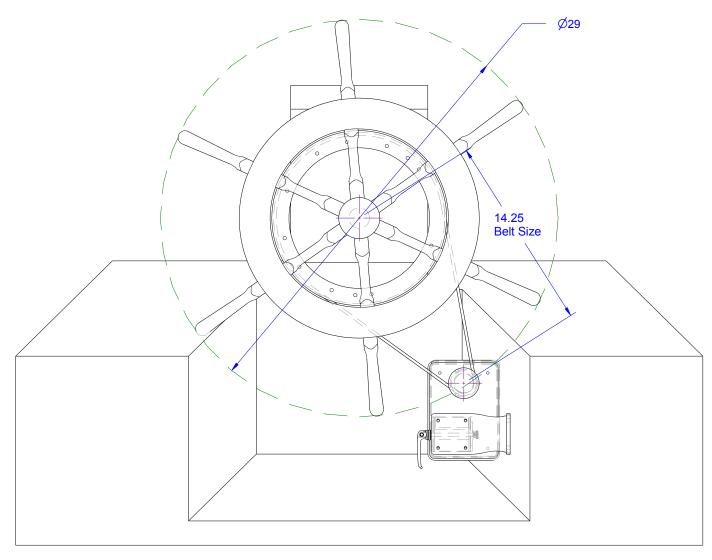
CPT Autopilot Inc. 831-687-0541 www.cptautopilot.com

## **Motor Box Mounting Diagram**

Union Polaris Wheel pulley and belt detail



All dimensions in inches



SCALE 1:7

CPT Autopilot Inc. 831-687-0541 www.cptautopilot.com